S2100 Series Optical Fiber Comprehensive Tester

High cost performance choice



Fig.: S2100 Series Optical Fiber Comprehensive Tester

FEATURES:

- 1. Hand-held and portable
- 2. High cost performance
- 3. 5.6-inch HD touch screen
- 4. Simple interface and one-button testing
- 5. Long working hours
- 6. Support multi-languages

APPLICATIONS:

- 1. CATV network testing
- 2. Access network testing
- 3. LAN/WAN network testing
- 4. Metro network testing
- 5. Lab and Factory testing
- 6. Real-time troubleshooting

Easy testing with S2100 series Optical Fiber Comprehensive Tester:

With its lightweight design and user-friendly dimension, S2100 series Optical Fiber Comprehensive Tester is perfect for the outside plant environment and can be easily operated with one hand.

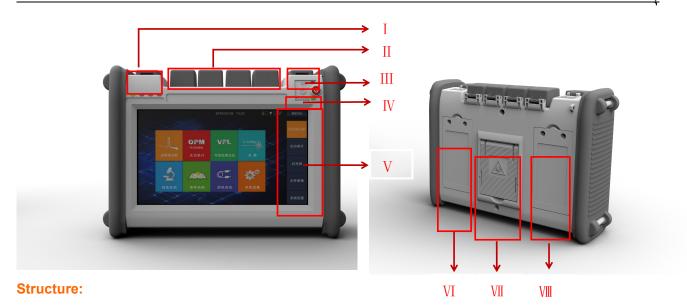
S2100 series Optical Fiber Comprehensive Tester ensures accurate and complete fiber evaluation while the testing requires only one key to start, allowing anyone to proceed error-free testing. Its ease of use, low price, high resolution and compact size make it be a qualified tester in installation, operation and maintenance of optical networks, and also save you a lot of money and time.

Ideal for short fiber application:

It is hard to find a high cost effective OTDR to test short fibers. Normal Fault Locators in short spans lack the resolution while common OTDR are too large, expensive and complicated.

S2100 from Seikofire meets this need by providing all features and performances required for installation and maintenance of short fibers in a compact and mini handheld test set. S2100 represents an unmatched level of value and ease of use, but doesn't compromise performance.





Number	Items	Description
Ι	Port 1	MINI-USB and charging port
II	Port 2	Including OTDR testing port x 2, VFL Port, Power Meter Port, Laser Source Port
III	Port 3	Including USB A, micro-SD card
IV	Indicator	Indicate module work state
V	Key Area	Averaging test /REAL TIME button and Auto test button F1~F5: select relevant sub-menu OK: confirm button ESC: cancel button MENU: back to main menu SETUP: enter testing parameter setting interface FILE: enter file manager A/B: cursor A and cursor B (): power button
VI VIII	Battery Bin	7.4V/2500mAh x 2
VII	Support Plate	Support OTDR on the level surface

Module:

Module	wavelength(nm)	Dynamic Range(dB)①	Event/Attenuation Dead Zone (m) 2
S2100-S-A28	1310/1550	28/26	0.8/4
S2100-S-A32	1310/1550	32/30	0.8/4
S2100-S-A35	1310/1550	35/33	0.8/4
S2100-S-A37	1310/1550	37/35	0.8/4
S2100-S-A40	1310/1550	40/38	0.8/4
S2100-S-A42	1310/1550	42/40	0.8/4
S2100-S-B26	1625	26	0.8/4
S2100-S-B32	1625	32	0.8/4
S2100-S-C26	1650	26	0.8/4
S2100-S-C32	1650	32	0.8/4
S2100-S-AB35	1310/1550/1625	35/33/32	0.8/4
S2100-S-AC35	1310/1550/1650	35/33/32	0.8/4
S2100-M28	850/1300	28/26	1.2/5
S2100-SM32	1310/1550/850/1300	32/30/20/26	SM: 0.8/4 MM: 1.2/5
S2100-SM35	1310/1550/850/1300	35/32/20/26	SM: 0.8/4 MM: 1.2/5

Shenhuo Seiko Nanjing Communication Technology Co., Ltd.

Optional modules

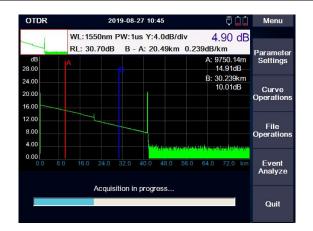
Module	Parameter	Note
VFL	1-20mW	10mW in default
OPM	Option A: -10dBm~-70dBm; Option B: +23dBm~-50dBm	Option A in default
Laser source	Output: -5dBm±2dB, Frequency: CW/270Hz/1KHz/2KHz	
GPS/GNSS		Customized
WIFI/Bluetooth		Customized
IOT module		Customized

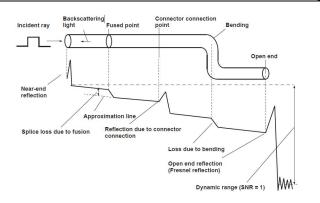
Humanized Test Interface

S2100 could display Splice loss, Connector loss, Fiber attenuation, Reflection of points, Link optical return loss and distance to fiber events etc. With test information in a smart way, user could get detailed information immediately.

Quick fit in short time

Simplified display style and structured menus help effective in reducing the time of study.





Be smart with HD touch screen

5.6-inch true color high resolution touch screen is perfect for viewing OTDR testing results. It provides excellent readability both indoors and outdoors.

Touch and Test

Touch screen offers a smart way to operate OTDR, even you are wearing gloves; you could use the touch pen to set or check testing parameters.

Result transfer

Check test result on PC or PDA through USB; 16GB large internal memory space could store more than

100,000 groups of results.

Link in line

- 1. Download reference traces and settings from database
- 2. Send measurement result via e-mail
- 3. Ask for remote help

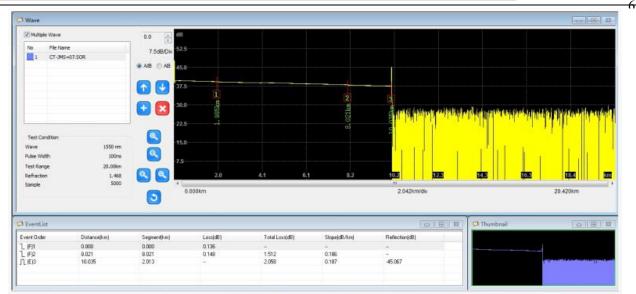
Data Manager

Use Data Manager to elaborate and print out result files on upper computer within a few steps.

High Compatibility

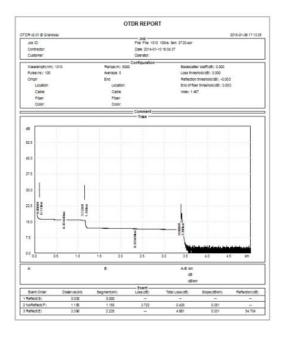
• Support:

- -Windows Vista (32/64 bit system)
- -Windows 7 (32/64 bit system)
- -Windows 8 (32/64 bit system)
- -Microsoft Office Excel 2007
- -Microsoft Office Excel 2010
- -Microsoft Office Excel 2013




Delicate Report

-Simplified display style easy to read, support multi-result printing.



1 in 1



4 in 1

Specifications

General

Display	5.6-inch TFT-LCD (touch screen)
Detter	7.4V/2500mAh X 2 lithium battery (with air traffic certification),
Battery	Continuously test: 8 hours (back light off), (3)

	Charging time: 3 hours
Data Storage	100,000 groups of curves
Interface	USB A Type×1, Micro-USB×1)
Working Temp	-10℃~+50℃
Storage Temp	-20℃~+70℃
Humidity	≤95% (non-condensation)
Dimension	215×155×68mm / 1.1kg (battery included)
	Main unit, 12V power adapter, Lithium battery, FC adapter, USB cord, User
Accessories	guide, carrying case, wrist belt

Test parameter

Pulse Width	3ns, 5ns, 10ns, 20ns, 50ns, 100ns, 200ns, 500ns, 1µs, 2µs, 5µs, 10µs, 20µs
Testing Distance	500m,1km, 2km, 5km, 10km, 20km, 40km, 80km, 120km, 200km, 240km
Sampling Resolution	Minimum 5cm
Sampling Point	Maximum 256,000 points
Linearity	≤0.05dB/dB
scale Indication	X axis: 4~70m/div, Y axis: 0.09~5dB/div
Loss Threshold	0.01dB
Loss Resolution	0.001dB
Distance Resolution	0.01m
Distance Assumption	± (1m+measuring distance×3×10 ⁻⁵ +sampling resolution) (excluding IOR
	uncertainty)
Refractivity Setting	1.2000~1.5999, 0.0001 step
Distance Resolution Distance Accuracy	0.01m ± (1m+measuring distance×3×10 ⁻⁵ +sampling resolution) (excluding IOR uncertainty)

VFL Module (Optional)

Wavelength	650nm
Power	10mw, CLASSIII B

Range	12km	
Connector	FC/UPC	
Launching Mode	CW/2Hz	

OPM Module (Optional)

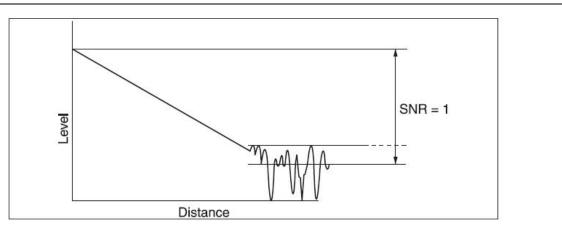
Wavelength Range	800~1700nm
Calibrated Wavelength	850/1300/1310/1490/1550/1625/1650nm
Test Range	-60~+5dBm
Resolution	0.01dB
Accuracy	±0.35dB±1nW
Modulation Identification	270/1k/2k Hz, Pi≥-40dBm
Connector	FC/UPC

LS Module (Optional)

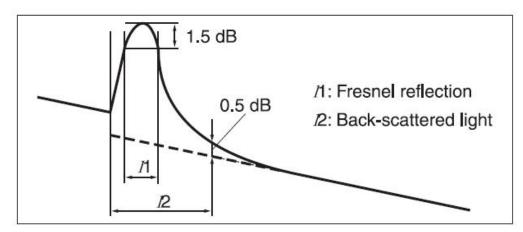
Wavelength Range	1310/1550/1625/,850/1300
Output	-5dBm±1dB
Output mode	CW/270/1k/2k Hz
Connector	FC/UPC

Notes:

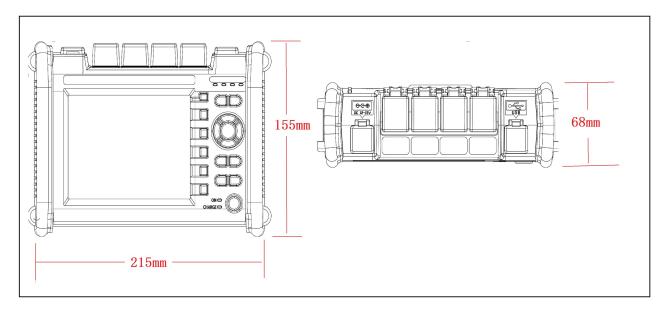
①Dynamic range is measured with maximum pulse width, averaging time is 3 minutes, SNR=1; The level difference between the RMS noise level and the level where near end back-scattering occurs.



②Event dead zone is measured with pulse width of 3ns; attenuation dead zone is measured with pulse width of 5ns.



3Typical, backlight off, sweeping halted at 25 \degree C, 8 hours typical continuous testing.



Ordering Information:

Module Type: S2100-XX1-Xxx2-XX3-XX4-XX5 S2100: Series Name XX1:Single mode/ Multi mode: S: Single mode, M: Multi mode, SM: Single mode+ Multi mode Xxx2: Wavelength and Dynamic Range

> A: 1310/1550nm B:1625nm C:1650nm

D:1490nm

The dynamic range is named as the maximum dynamic range of the selected wavelength. XX3:Optional modules:

P: Power meter

- S: Laser source
- G: GPS module
- I: IOT module
- L: Insertion loss test module
- E: Event map
- F: Microscope
- W: wifi module
- XX4: Port type: FC/SC/LC Default: FC
- XX5: UPC/APC Default: UPC